Digital Resources for Teaching Learning and Assessment: Types and Formats

Prof. Indu Kumar,
Central Institute of Educational
Technology, NCERT

What do we understand by Digital Resources

Digital Resources are e-text, video, audio/voice narration, music, sound effects, images and graphics; singly or in combination to create a fictional or non fictional media or multimedia narration.

Forms of eContent

- Mind Maps
- Maps
- Simulation
- **Audio**
- Video

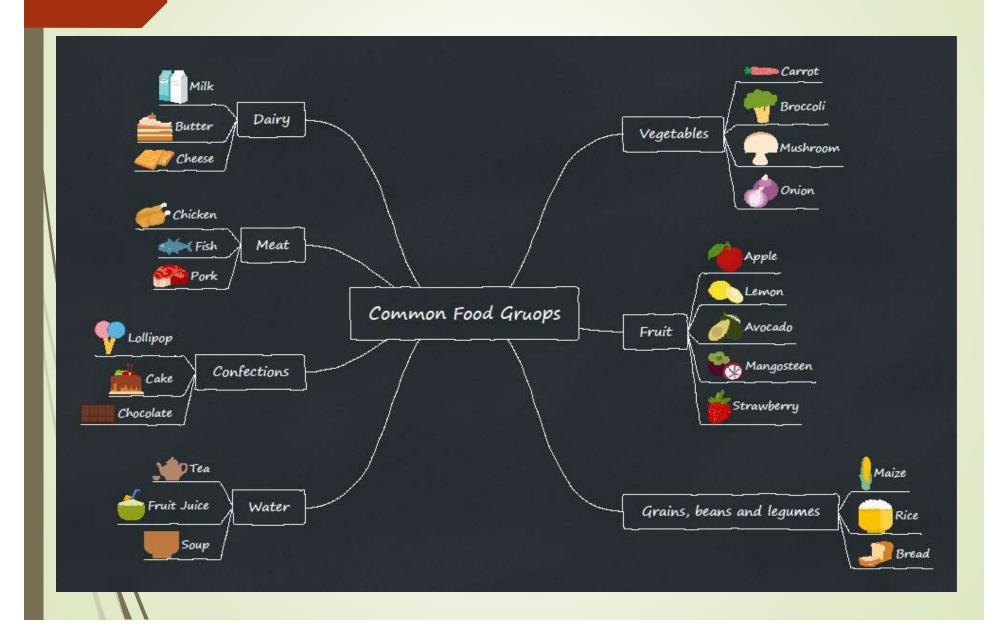
- Advertisement
- Interactive media
- Info graphics
- Photographs

Forms of eContent

- Animation
- Cartoons
- Slide shows
- **Timelines**

- Diagrams,
- Flow diagrams
- -Charts,
- Graphs,

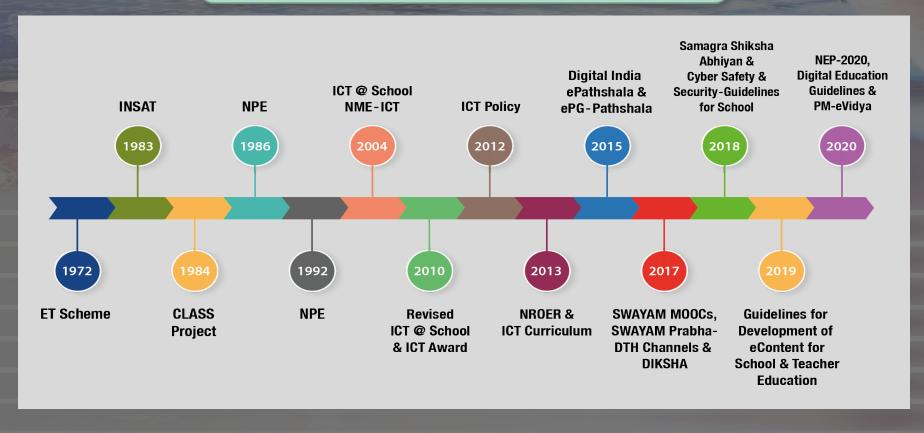
Exemplar eContent:Mind Map



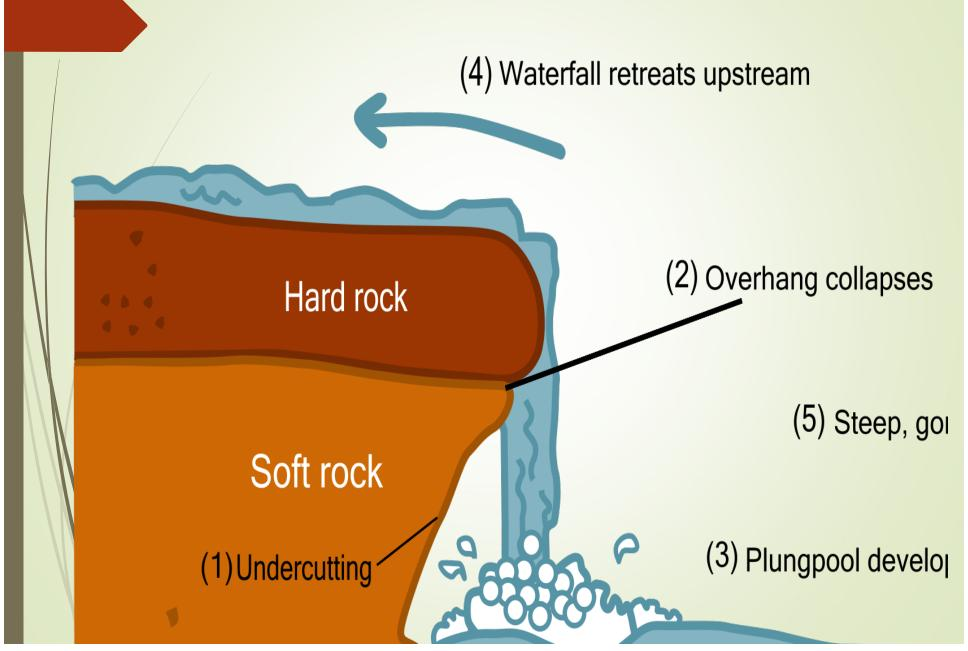
Exemplar eContent:Flow Diagram

Family Tree Infographic.pdf


Policy Directions and Initiatives




Exemplar eContent: Diagram



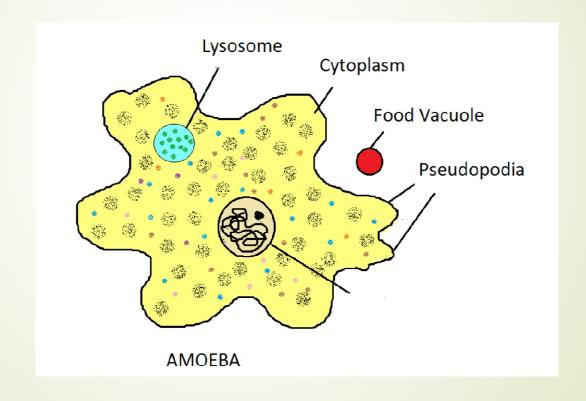
ExemplareContent:Cartoon




ExemplareContent:Comic strip




Exemplar eContent:Simulation



Exemplar eContent:Simulation



Exemplar eContent: Image



Exemplar eContent: Image



Exemplar eContent:Photographs

Photographs as Learning Resource

Exemplar eContent: Animation





Exemplar eContent: Interactive



Use of Digital Content in a Classroom Plan

- Pre Lesson
- Mid Lesson
- ■Post Lesson

Thank You

indu.kumar@ciet.nic.in